devon Confined Sp	pace Protocol	
Hierarchy Level: Procedure	Document Type: Protocol	<b>Page:</b> 1 of 26
Document Owner: EHS	Applies to: Devon US	112972127
<b>Revision Date:</b> 05/06/2020	Review Cycle: Every 3 Years	<b>Effective</b> 06/20/2012

# I. ABOUT THIS PROTOCOL

Purpose	This document establishes the safe work practices and requirements for entry into confined spaces. It fulfills the OSHA Permit required confined space entry standard – 1910.146.
Objective	This Devon Energy EHS Protocol defines what is required to protect workers in and around confined spaces. The protocol establishes requirements for identifying, testing and entering a confined space.
Scope	Covers the evaluation, determination of, and safe entry into permit required confined spaces.
Applicability	This protocol applies to all Devon operated equipment, facilities and all Devon employees.
	Contractors will have their own program that meets or exceeds Devon's Confined Space Protocol.
Variances	None.
Superseded Documents	Confined Space Implementation Plan.



Business Unit/Area: N/A Protocol No.: COR-03-S6-PR

Page 2

Revision/Approval Date: R3-5/6/2020

# **Confined Space Protocol**

## Overview

#### **Purpose**

This Devon Energy EHS Protocol defines what is required to protect workers from the hazards encountered in and around confined spaces and establishes minimum requirements for entry into a confined space.

#### Scope

This protocol applies to all Devon operated equipment, facilities and all Devon employees.

Contractors will have their own program that meets or exceeds Devon's Confined Space Protocol.

#### **Table of Contents**

1.0	RESPONSIBILITIES	3
2.0	TERMS AND DEFINITIONS	3
	2.1 Confined Space Terms and Definitions	. 3
	2.2 General Terms and Definitions	5
3.0	PROTOCOL	6
	3.1 Confined Space Evaluation	6
	3.2 Confined Space Preparation	6
	3.3 Rescue and Emergency Services for Permit-Required Confined Spaces	7
	3.4 Confined Space Permit Process	8
	3.5 Testing and Monitoring Requirements	9
	3.6 Confined Space Reclassification	.10
	3.7 Ventilation	
	3.8 Confined Space Entry Permit	
	3.9 Entry-Related Personnel Duties	
	3.10 Contractor Confined Space Entry Work	
	3.11 Review	
	RECORDKEEPING	
	TRAINING REQUIREMENTS	
6.0	REFERENCES	
	Appendix A - Confined Space Examples	
	Appendix B - Confined Space Entry Sign	
	Appendix C - Emergency Rescue Teams	
	Appendix D - Blind Flange Spec Sheet	
	Attachment A - Approval, Review and Modification History	
	Attachment B - Confined Space Evaluation Flowchart	
	Attachment C - Confined Space Entry Permit	
	Attachment D - Confined Space Entry/Exit Log	.26



Business Unit/Area: N/A Protocol No.: COR-03-S6-PR

Page 3

Revision/Approval Date: R3-5/6/2020

## **Confined Space Protocol**

#### 1.0 RESPONSIBILITIES

### Division/Business Unit Leadership

- Reinforce adherence to this protocol and provide resources for application of the protocol.
- Ensure employees are trained appropriately for working in or around a confined space.

#### Line Supervisor

- Understand how this protocol applies to personnel in their area of responsibility.
- Ensure employees have training, skills, knowledge and understanding to comply with this protocol.
- Check periodically to ensure the requirements of this protocol are being met.

### Environmental, Health, and Safety

- Provide technical resources and tools for protocol application.
- Monitor compliance through the audit process.

#### **Devon Employees**

- Adhere to the requirements of this protocol.
- Identify and report gaps in this protocol.
- Complete required training.

### **Contract Company Representative**

Comply with regulatory requirements and follow the Devon EHS protocols.

### 2.0 TERMS AND DEFINITIONS

### 2.1 Confined Space Terms and Definitions

**Acceptable Entry Conditions -** conditions that must exist in a confined space to allow entry and to ensure that individuals involved with a confined space entry can safely enter.

**Attendant** - an individual stationed outside a confined space that monitors the Authorized Entrants, and performs all attendant's duties assigned in this Confined Space Protocol.

**Authorized Entrant -** an individual who is authorized by the Confined Space Entry Supervisor to enter a Permit-required confined space.

**Air Supplying Respirator (ASR)** - a device that provides breathing air. There are 2 types of ASR: Supplied Air Respirator and Self-Contained Breathing Apparatus (SCBA).

**Blind** - A piece of steel inserted between two flanges, or at the end of a flange, that stops the flow of gas or fluids by blocking of a section of pipe. Blinds must meet the specifications for the service and pressure they are in. See Blind Flange Spec Sheet (**Appendix D**) for additional details.

Breathing Air - air used in air supplying respirators meeting the following requirements.

United States - ANSI/Compressed Gas Association Commodity Specification for Air (G-7.1-1989)

#### **Confined Space** - a space that is large enough and so configured that:

- an individual's entire body can enter to perform assigned work;
- it has limited or restricted means for entry or exit; and
- it is not designed for continuous human occupancy (see **Appendix A** for examples of common confined spaces).

**Confined Space Entry Permit** - a written document that authorizes and controls entry into a confined space.



Business Unit/Area: N/A Protocol No.: COR-03-S6-PR

Page 4

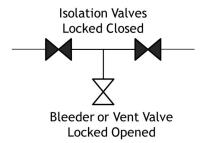
Revision/Approval Date: R3-5/6/2020

## **Confined Space Protocol**

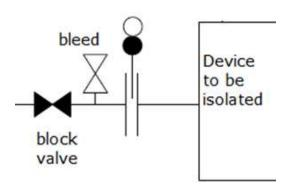
**Confined Space Entry Supervisor** - an individual, line supervisor, Devon employee, contract company representative authorized and responsible for

- verifying that acceptable entry conditions are present
- authorizing entry by issuing a confined space permit
- overseeing entry operations, and
- terminating entry as required by this protocol.

**Double Block and Bleed** - the isolation of a line, duct or pipe by closing and locking out two in-line valves and by opening and locking out a drain or vent valve in the line between the two closed valves.



**Double Isolation** - the isolation of a line, duct or pipe by closing and locking out a single in-line valve, installing a slip blind, and opening and locking a drain or vent valve in line between the valve and the slip blind.



**Engulfment** - the surrounding and effective capture of a person by a liquid or finely divided (flowable) solid substance that can be aspirated to cause death by filling or plugging the respiratory system or that can exert enough force on the body to cause death by strangulation, constriction, or crushing.

Entry - when any part of the entrant's body passes through an opening into a confined space.

**Hazardous Atmosphere** - an atmosphere that may expose employees to the risk of death, incapacitation, impairment of ability to escape unaided from a confined space, injury, or acute illness from one or more of the following causes:

- Flammable gas, vapor, or mist in excess of 10% of its lower explosive limit (LEL)
- Airborne combustible dust at a concentration that meets or exceeds its LEL
- Atmospheric oxygen concentration below 19.5% or above 23.5%



Business Unit/Area: N/A

Protocol No.: COR-03-S6-PR

Page 5

Revision/Approval Date: R3-5/6/2020

## **Confined Space Protocol**

- Atmospheric concentration of any substance for which an employee exposure would exceed the permissible exposure limit (PEL).
- Any other atmospheric condition that is immediately dangerous to life or health.

Immediately Dangerous to Life or Health (IDLH) - any condition that poses an immediate or delayed threat to life or that would cause irreversible adverse health effect or would interfere with an individual's ability to escape unaided from a confined space.

**Isolation** - the process by which a confined space is removed from service and is completely protected against the release of energy and material into the space by using lockout/tagout and at least one of the following methods:

- Blanking or blinding,
- Disconnecting Electrical Energy Sources
- Removing sections of lines, pipes, or ducts,
- Using a double block and bleed system, or
- Blocking or disconnecting all mechanical linkages.

**Permit-Required Confined Space** - a confined space that has one or more of the following characteristics:

- · Contains or has a potential to contain a hazardous atmosphere
- Contains a material that has the potential for engulfing an entrant
- Has an internal configuration such that an entrant could be trapped or asphyxiated by inwardly
  converging walls, a floor which slopes downward and tapers to a smaller cross-section, or contains
  any other recognized serious safety or health hazard

**Retrieval System -** the equipment (including a retrieval line, full body harness, and a lifting device or anchor) used for non-entry rescue of person(s) from permit-required confined spaces.

#### 2.2 General Terms and Definitions

**Area** - individual operating fields or components that collectively comprise a Region, Areas normally include an area office.

**Area Office -** a field office with assigned employees that support an area. (e.g., Cuero, Artesia, etc.). **Business Unit -** individual components that collectively comprise a Division. Business Units may also be referred to as Basins.

**Contract Company Representative** - a contractor who is assigned responsibilities, oversight and acts as Devon's on-site representative following and implementing the protocol steps as an employee would, for a specific task that requires adherence to Devon EHS Protocols.

**Division** - the division operations of Devon are Strategic Services, Corporate, Facilities and Pipeline and U.S.

**Enterprise Classification Structure** - part of Devon's strategic plan for managing information assets. The ECS is the published list of all records classes, the period of time for retaining each and their designated disposition.

**Facility** - a collection of structures, piping, valves, vessels, tanks, compression, and processing equipment located in close geographic proximity, that are involved directly in the development, production, processing or delivery of oil and gas to market (e.g., a tank battery, drill site, well-site, compressor station, pipeline, and gas plant).

Field EHS - a titled position that provides EHS guidance and support within a Division.

**Line Supervisor** - a titled position that has assigned authority and responsibility for financials, production, maintenance, projects and personnel for a defined area. In Devon, this could be any Supervisor, Superintendent, Foreman, or Assistant Foreman.



Business Unit/Area: N/A Protocol No.: COR-03-S6-PR

Page 6

Revision/Approval Date: R3-5/6/2020

# **Confined Space Protocol**

**Person In Charge (PIC)** - a person that has been authorized by Devon to perform specific tasks to comply with this Devon protocol and/or regulatory requirements related to EHS. The PIC is defined in all protocols in the second column of the protocol section.

Region/District - individual components that collectively comprise a Division.

3.0	PROTOCOL		
3.1	Confined Space Evaluation		
Step	Person In Charge (PIC) Action		
3.1.1	Line Supervisor	Evaluate the workplace to identify confined spaces. Use the Confined Space Evaluation Flowchart in <b>Attachment B</b> to evaluate if the confined space is a permit required confined space.	
3.1.2	Line Supervisor	Communicate the confined space types and examples, along with associated hazards identified to employees and contractors.  Note: Communication can be done through safety meetings, protocol	
		training or orientation.	
3.1.3	Employee	Label confined spaces that are easily accessed without the use of a key or tool with a danger sign shown in Confined Space Entry Sign section (Appendix B) or equivalent.	
3.2	Confined Space Prepara	ation	
Step	Person In Charge (PIC)	Action	
3.2.1	Line Supervisor	Designate trained and qualified individual as the Confined Space Entry Supervisor for a specific project/job/task.	
3.2.2	Line Supervisor	Notify Field EHS during the planning stage for a permit-required confined space entry.	
3.2.3	Line Supervisor/Confined Space Entry Supervisor	Complete a Job Hazard Analysis (JHA) prior to performing any work associated with a permit-required confined space entry.	
		Note: Refer to the Pre-Job Planning Protocol for the JHA process.	
		<b>Note:</b> Rescue options must be reviewed during planning stage.	
3.2.4	Employee	Follow the Lockout/Tagout Protocol and isolate the permit-required confined space using the methods listed below:	
		Double block and bleed	
		Blanking or blinding	
		Disconnecting equipment	
		De-energize electrical equipment	
		Securing moving parts	
3.2.5	Employee	Purge, steam, wash, or otherwise clean the permit-required confined space to free the space of contaminants and dispose of waste according to the Waste Management Implementation Plan.	
3.2.6	Employee	Verify that conditions are safe prior to opening a confined space.	



Business Unit/Area: N/A Protocol No.: COR-03-S6-PR

Page 7

Revision/Approval Date: R3-5/6/2020

		Note: Conditions inside the confined space may expose personnel removing entrance covers and positioned outside the confined space to hazardous conditions once the entrance cover is removed. Precautions include continuous monitoring while opening the vessel and ensuring all sources of ignition have been eliminated.
3.2.7	Employee/Confined Space Entry Supervisor	Post a danger sign at the confined space entrance when opening a confined space. This sign will stay in place until the confined space is closed.  Note: Use the danger sign in Appendix B, or equivalent.
3.3	Rescue and Emergency	Services for Permit-Required Confined Spaces
	If non-entry rescue cannot be on site.	be performed for a permit-required confined space, then a rescue team must
Step	Person in Charge (PIC)	Action
3.3.1	Confined Space Entry Supervisor	Determine if non-entry rescue can be performed or if a rescue team is required based on the configuration and hazards of the confined space.  Note: A rescue team is required if entanglement or obstruction hazards prevent non-entry rescue.
3.3.2	Confined Space Entry Supervisor	Follow steps 3.3.3 - 3.3.4 for selection requirements if a rescue team is required. If non-entry rescue is used, follow steps 3.3.5 - 3.3.7.  Note: Confined spaces with an entrance 4 feet above the work level are considered elevated. These confined spaces require a rescue team that has been trained on high angle rescue.
	Rescue Team Selection Re	equirements
3.3.3	Rescue Team Selection Re Confined Space Entry Supervisor	Designate a rescue team or service that will be onsite and is appropriate for the permit-required confined space hazard(s) identified.  Note: The Emergency Rescue Team section (Appendix C) lists the
3.3.3	Confined Space Entry	Designate a rescue team or service that will be onsite and is appropriate for the permit-required confined space hazard(s) identified.
3.3.3	Confined Space Entry	Designate a rescue team or service that will be onsite and is appropriate for the permit-required confined space hazard(s) identified.  Note: The Emergency Rescue Team section (Appendix C) lists the
	Confined Space Entry Supervisor  Confined Space Entry	Designate a rescue team or service that will be onsite and is appropriate for the permit-required confined space hazard(s) identified.  Note: The Emergency Rescue Team section (Appendix C) lists the requirements that must be met by internal or external rescue teams.  Inform each outside rescue team or service of the hazards they may
	Confined Space Entry Supervisor  Confined Space Entry Supervisor	Designate a rescue team or service that will be onsite and is appropriate for the permit-required confined space hazard(s) identified.  Note: The Emergency Rescue Team section (Appendix C) lists the requirements that must be met by internal or external rescue teams.  Inform each outside rescue team or service of the hazards they may
3.3.4	Confined Space Entry Supervisor  Confined Space Entry Supervisor  Non-entry Rescue Confined Space Entry	Designate a rescue team or service that will be onsite and is appropriate for the permit-required confined space hazard(s) identified.  Note: The Emergency Rescue Team section (Appendix C) lists the requirements that must be met by internal or external rescue teams.  Inform each outside rescue team or service of the hazards they may confront when performing rescue at the site.  Ensure emergency equipment is available at the worksite for non-entry



Business Unit/Area: N/A Protocol No.: COR-03-S6-PR

Page 8

Revision/Approval Date: R3-5/6/2020

3.4	Confined Space Permit Process  The permit process is to ensure that entry conditions are safe, engineering controls have been installed,		
	and PPE has been identified prior to entry.		
Step	Person In Charge (PIC)	Action	
3.4.1	Confined Space Entry Supervisor	Review the JHA during the Pre-Task Tailgate and identify additional site- specific conditions, measures, and entry procedures prior to entry.	
3.4.2	Confined Space Entry Supervisor	Verify all energy sources which are potentially hazardous to the entry team are isolated and secured by lockout before personnel are allowed to enter the confined space.	
3.4.3	Confined Space Entry Supervisor	Provide a safe means of access and egress at all times when the confined space is entered and/or exited from above or below grade.  Note: This could include a portable ladder or scaffolding that is installed and secured for climbing.	
3.4.4	Confined Space Entry Supervisor	<ul> <li>Ensure all these conditions are met before entry:</li> <li>Air-operated (pneumatic) or explosion-proof (Class 1, Division 1 per the National Electrical Code) electrical tools must be used whenever there is a danger of explosion or fire or obtain a hot work permit before use of unclassified tools.</li> <li>Properly bond or ground equipment to prevent static sparks, and</li> <li>Use a GFCI with all electric tools and equipment.</li> </ul>	
3.4.5	Employee/Confined Space Entry Supervisor	Use explosion proof lighting equipment and ensure cord and plug lighting is protected with a Ground Fault Circuit Interrupter (GFCI) while working within the confined space.	
3.4.6	Confined Space Entry Supervisor	Confined Space Entry Provide fire extinguisher(s) at the worksite, if flammable or combustible	



Business Unit/Area: N/A Protocol No.: COR-03-S6-PR

Page 9

Revision/Approval Date: R3-5/6/2020

3.5	Testing and Monitoring	; Requirements	
	Prior to entry into a confined space the atmosphere will be tested to determine if it is safe to enter, and if there are additional PPE requirements for entrants. If the Confined Space Entry Supervisor is required to enter the confined space to perform atmospheric testing, an air supplied respirator is required until the testing is completed. Allow employees or their representative to witness testing.		
Step	Person In Charge (PIC)	Action	
3.5.1	Confined Space Entry Supervisor	Perform a bump check each day before use, and if a monitor fails the bump check then a full calibration must be performed.  Note: Follow manufacturer's recommendations for routine calibration of monitors.	
3.5.2	Confined Space Entry Supervisor	Record the calibration date and monitor serial number on the Confined Space Entry Permit (Attachment C).	
3.5.3	Confined Space Entry Supervisor	Conduct the initial test of the confined space atmosphere using a monitor equipped with a pump, sampling for the components listed below, in the order they are listed.	
		oxygen content,	
		flammable vapor concentrations (LEL),	
		Carbon Monoxide (CO), and	
		• any known or potentially toxic material concentrations in the confined space (e.g., Hydrogen Sulfide ( $H_2S$ ), benzene).	
		<b>Note:</b> When the confined space has ventilation installed, the system will be shut down 5 minutes prior to the test and remain off during the test.	
3.5.4	Confined Space Entry Supervisor	Sample for NORM following the NORM Implementation Plan	
3.5.5	Confined Space Entry Supervisor	Test the atmosphere for at least the minimum response time specified by the test monitor manufacturer, including the time it takes for the sample to travel through the sample tubing.	
		<b>Note:</b> When monitoring for entries involving a decent into atmospheres that may be layered, the atmospheric envelope should be tested a distance of approximately 4 feet (1.22 m) in the direction of travel and to each side. If a sampling probe is used, the entrant's rate of progress should be slowed to accommodate the sampling speed and detector response.	
3.5.6	Confined Space Entry Supervisor	Record the initial atmospheric tests on the Confined Space Entry Permit.	
3.5.7	Confined Space Entry Supervisor	Follow the steps listed below when a confined space entry is required to perform the atmospheric tests.	
		<ul> <li>Complete and document on the permit that all of the permit conditions have been met, except for the test results.</li> </ul>	
		<ul> <li>Use an air supplied respirator and follow the Respiratory Protection Implementation Plan.</li> </ul>	
		Have a rescue team onsite during the entry.	



Business Unit/Area: N/A Protocol No.: COR-03-S6-PR

Page 10

Revision/Approval Date: R3-5/6/2020

3.5.8	Confined Space Entry Supervisor	Evaluate the test results to parameters.	o de	etermine if t	hey are within acceptable
		Oxygen		.5 to 23.5% a ployee work	atmospheric concentrations for areas.
		LEL	109	must be fu understand	reading between 0 and 10% LEL lly investigated to identify and d the source and determine if a pace Permit should be issued.
		СО		ppm or less. CGIH – Thres	
		Toxic Level		cupational E	ermissible Exposure Limit (PEL) or Exposure Limit (OEL) PEL, see MSDS.
				H <sub>2</sub> S	10 ppm or less.
				Benzene	0.5 ppm
3.5.9	Confined Space Entry	<ul> <li>Note: Sampling for H<sub>2</sub>S and Benzene is required when there is a potential for exposure.</li> <li>Note: While entry can be made at 10% LEL, there is the potential to have other toxic hazards that need to be considered.</li> <li>Note: Methane calibrated monitors are not appropriate for all hazards. See manufactures instructions for additional details.</li> <li>Stop the confined space permitting process and determine cause if the test</li> </ul>			
3.5.10	Supervisor  Confined Space Entry Supervisor	results do not meet the parameters.  Re-clean and re-test or install ventilation as per section 3.7 and re-test, the space.			
3.5.11	Confined Space Entry Supervisor	Provide continuous atmospheric monitoring inside the confined space while occupied by entrants.			
3.5.12	Confined Space Entry Supervisor	Re-test the atmosphere of the confined space after it has been left unoccupied for more than 15 minutes and document the results on the confined space entry permit.			
3.6	-	classification be reclassified from a permit required to a non-permit required confined space if or potential hazards in the space.			
Step	Person In Charge (PIC)	Action			
3.6.1	Confined Space Entry Supervisor	<ul> <li>Reclassify a permit-required confined space to a non-permit-required confined space if:</li> <li>The confined space poses no actual or potential atmospheric hazards Note: LEL must be 0% before reclassifying a permit required confined space to a non-permit required confined space.</li> <li>All hazards within the space are eliminated without entry into the space, and</li> </ul>			



Business Unit/Area: N/A Protocol No.: COR-03-S6-PR

Page 11

Revision/Approval Date: R3-5/6/2020

		Physical hazards remain eliminated.
3.6.2	Confined Space Entry Supervisor	Stop the entry and reclassify a non-permit-required confined space to a permit-required confined space if:  Testing indicates the atmosphere is outside of the parameters listed in 3.5.8.  LEL is above 0%.  Any hazard arises or is introduced into the confined space.
3.6.3	Confined Space Entry Supervisor	Provide continuous atmospheric monitoring inside the confined space while occupied by entrants.
3.6.4	Confined Space Entry Supervisor	Use the Confined Space Entry Permit Form to document the reclassification.
3.7	employees from dangerous	ion in all buildings, pits, rooms, vaults, or other enclosed areas to protect s working conditions resulting from accumulation of hazardous concentrations c gases, or an oxygen deficient or enriched environment.
Step	Person in Charge (PIC)	Action
3.7.1	Confined Space Entry Supervisor	Provide general mechanical ventilation when potential atmospheric hazards exist after the space has been purged and cleaned.
3.7.2	Confined Space Entry Supervisor	Consideration should be given to the volume of the space to be ventilated, the output capacity of the ventilating device and the distribution of air within confined space, when ventilation is implemented on a confined space.
3.7.3	Confined Space Entry Supervisor	Provide general mechanical ventilation when welding or cutting is done in a confined space that is less than 10,000 cubic feet per welder, or in a confined space having a ceiling height of less than 16 feet. The minimum rate of ventilation will be 2,000 cubic feet per minute per welder.  Note: 10,000 ft <sup>3</sup> is equal to 1,781 Bbl.
3.7.4	Confined Space Entry Supervisor	Set up and operate ventilation equipment per the manufacturer's instructions or guidelines.
3.7.5	Confined Space Entry Supervisor	Use intrinsically safe ventilation if used in an area with flammable vapors, or liquids.
3.7.6	Confined Space Entry Supervisor	Bond the ventilation equipment to the confined space if the space is constructed of metal.
3.7.7	Confined Space Entry Supervisor	<ul> <li>Take precautions to prevent workers from being exposed to contaminated air.</li> <li>Duct away exhaust ventilation to prevent exposure for attendants, and other individuals in the area.</li> <li>Locate portable internal combustion engines (e.g., welding machine, air compressor, vehicles, etc.) away from a confined space, to prevent exhaust being pulled into the confined space.</li> </ul>
3.7.8	Confined Space Entry Supervisor	Re-test the atmosphere after ventilation equipment has been installed and running.



Business Unit/Area: N/A Protocol No.: COR-03-S6-PR

Page 12

Revision/Approval Date: R3-5/6/2020

		Note: Re-testing the atmosphere verifies that no contaminates are		
		being pulled into the confined space as a result of the ventilation.		
3.8	Confined Space Entry Permit			
Step	Person in Charge (PIC)	Action		
3.8.1	Confined Space Entry Supervisor	Determine the Personal Protective Equipment required for safe entry into a confined space. Respiratory protection can be used if ventilation does not reduce toxic gas level below acceptable levels.  Note: No entry is allowed if the LEL is greater than 10 %.		
3.8.2	Confined Space Entry Supervisor	Complete the confined space entry permit addressing the minimum requirements listed below:  Date, time and duration of the entry permit (12-hour maximum duration or until the end of the shift)  Site/location of the permit space to be entered  Equipment name  Purpose of Entry and work to be performed  Confined Space Entry Supervisor's name  Entrants' name and name of company  Attendants' name and name of company  Hazards of the permit space to be entered  Measures used to isolate the confined space and eliminate or control confined space hazards.  Means of communication  Personal Protective Equipment Requirements  Name of instrument, model/type, serial number, and calibration date of instrument used to perform the sampling  Tester's name  Acceptable Entry Conditions  Monitoring Results  NORM levels  Emergency Services and Phone Numbers  Emergency equipment required to be on-site  Any other information which is necessary to ensure employee safety  Any additional permits, such as for hot work, that have been issued for		
3.8.3	Confined Space Entry Supervisor	Sign the entry permit before entering or allowing entry into the confined space and make the completed permit available on location at the time of entry. The confined space permit will be left with the attendant at the entrance to the space.  Note: The confined space permit will be made available for all entrants to review prior to entry into the confined space.		



Business Unit/Area: N/A Protocol No.: COR-03-S6-PR

Page 13

Revision/Approval Date: R3-5/6/2020

3.8.4	Confined Space Entry Supervisor	Cancel the Confined Space Entry Permit if any of the conditions below occur:
		The entry operations covered by the entry permit are completed,
		A prohibited condition under the entry permit arises in the confined space,
		An emergency situation occurs,
		There is a change in the job or configurations of the space, inside or outside, that creates a hazard for the entrants, or
		The permit expires.
3.8.5	Confined Space Entry Supervisor	Debrief all Devon employees and contractors involved in a confined space entry regarding any hazards confronted or created in permitted spaces during entry operations.
		Note: Document debriefing on Attachment D or equivalent.
3.9	Entry-Related Personn	el Duties
Step	Person in Charge (PIC)	Action
3.9.1	Confined Space Entry	Ensure Authorized Entrants:
	Supervisor	<ul> <li>Understand the hazards that may be faced during entry, including information on the exposure mode, signs or symptoms, and consequences.</li> </ul>
		Properly use equipment.
		• Communicate with the attendant as necessary to enable the attendant to monitor entrant status, and alert entrants of the need to evacuate the space.
		Alert the attendant whenever the entrant recognizes any warning sign or symptoms of exposure to a dangerous situation or detects a prohibited condition.
		Exit from the confined space as quickly as possible when an order to evacuate is given by the attendant or entry supervisor, or evacuation alarm is activated.
3.9.2	Confined Space Entry	Ensure Attendant:
	Supervisor	• Continuously maintains an accurate count of authorized entrants in the confined space and documents on the Entry Exit Log (Attachment D).
		Remains outside the confined space during entry operations, until relieved by another attendant.
		Understands the hazards that may be faced during entry, including information on the exposure mode, signs or symptoms, and consequences.
		Has awareness of possible behavioral effects of hazard exposure in authorized entrants.
		Monitors activities inside and outside the space to determine if it is safe for entrant to remain in the space.



Business Unit/Area: N/A Protocol No.: COR-03-S6-PR

Page 14

Revision/Approval Date: R3-5/6/2020

3.9.3	Attendant	<ul> <li>Prevents unauthorized persons from approaching or entering a confined space while entry is underway and notifies entry supervisor if unauthorized entry is attempted.</li> <li>Does not perform duties that might interfere with primary duty to monitor and protect the authorized entrants.</li> <li>Communicates with authorized entrants to monitor entrant status, and alert entrants of the need to evacuate the space.</li> <li>Summons rescue and other emergency services as soon as it is determined that authorized entrants may need assistance to escape from confined space hazards.</li> <li>Order the authorized entrants to evacuate the confined space immediately if one of the following occur:</li> <li>Atmospheric conditions outside the allowable parameters in step 3.5.8.</li> <li>A prohibited condition</li> <li>The behavioral effects of hazard exposure in an authorized entrant are detected</li> <li>A situation outside the space that could endanger the authorized</li> </ul>	
		entrants is detected, or	
		<ul> <li>The attendant cannot effectively and safely perform all the assigned duties</li> </ul>	
3.9.4	Confined Space Entry Supervisor	<ul> <li>Follow confined space entry supervisor duties:</li> <li>Understand the hazards that may be faced during entry, including information on the exposure mode, signs or symptoms, and consequences.</li> <li>Verify the following before endorsing the permit and allowing entry to begin: <ul> <li>Appropriate entries have been made on the permit,</li> <li>All permit specified tests have been conducted,</li> <li>Procedures and equipment are in place, and</li> <li>Equipment has been isolated</li> </ul> </li> <li>Determine when responsibility for a confined space entry operation is transferred and ensure entry operations remain consistent with terms of the entry permit and acceptable entry conditions are maintained.</li> <li>Terminate entry and cancel the permit, as required.</li> <li>Verify that rescue services are available, and the means for summoning them operable.</li> <li>Remove unauthorized individuals who enter or attempt to enter the confined space during entry operations.</li> </ul>	
3.10	Contractor Confined Sp	pace Entry Work	
Step	Person in Charge (PIC)	Action	
3.10.1	Line Supervisor	Inform the contractor that the workplace contains confined spaces, and confined space entry is allowed only through compliance with a written	



Business Unit/Area: N/A Protocol No.: COR-03-S6-PR

Page 15

Revision/Approval Date: R3-5/6/2020

		confined space program and site-specific entry procedures that meet regulatory requirements.		
3.10.2	Line Supervisor	Obtain information about the written confined space entry procedures that the contractor plans to follow for the specific work to be performed and review the required duties of all employees and contractors. This includes, but is not limited to:		
		The Confined Space Entry Supervisor		
		Authorized Entrant		
		Attendant, and		
		Rescue Services and emergency contact information		
		Training requirements and documentation		
3.10.3	Line Supervisor	Inform the contractor of the hazards identified and Devon's experience with the specific confined space to be entered, and any precautions or procedures that Devon has implemented for the protection of employees in or near confined spaces where the contractor will be working.  Note: Use the Pre-Task Tailgate, to communicate the above information and transfer responsibilities to the contractor.		
3.10.4	Line Supervisor	Provide contract personnel that will be entering a permit required confined space, copies of Safety Data Sheets to review, for materials that were inside of the confined space prior to entry.		
3.10.5	Confined Space Entry Supervisor	Obtain copies of the contractor's permits and related documents associated with the entries performed at a Devon location, for filing and review as listed in section 3.11 and 4.0.		
3.11	Review			
Step	Person in Charge (PIC)	Action		
3.11.1	Field EHS/Line Supervisor	Conduct an annual review of confined space entry permits and associated Entry/Exit logs from the past 12 months (Attachments C and D) by the Devon business unit.  Note: This can be performed during the annual EHS review.		
3.11.2	Field EHS	Document and create corrective actions to address findings from the annual		



Business Unit/Area: N/A Protocol No.: COR-03-S6-PR

Page 16

Revision/Approval Date: R3-5/6/2020

4.0	RECORDKEEPING							
Step	Person in Charge (PIC)	Action						
4.1.1	Employee/Contract Company Representative	Forward all confined spa	Forward all confined space records to the Line Supervisor for filing.					
4.1.2	Line Supervisor	File the records from Se	ction 4.1.1 as noted below	:				
4.1.3	Record	File Location & Enterprise  File Location & Classification  Number Retention Time Structure Code						
	Entry Permits	See Field Office File Directory	1 Year	N/A				
	Entry/Exit Log	See Field Office File Directory						
			nagement Enterprise Classification Structure Code is listed as a reference, when records are sent to stored records.					
5.0	TRAINING REQUIREMENTS							
Step	Person in Charge (PIC)	Action						
5.1	Line Supervisor	ine Supervisor  Verify that Devon employees who will be involved in confined space entry have been trained on this protocol before assigning them to confined space entry duties.						
5.2	Line Supervisor		ntry supervisors, attendant ning and are familiar with					
5.3	Line Supervisor  Verify contractors performing confined space entry activities have the required regulatory training for the task and are trained on their procedure.							
5.4	Line Supervisor  Verify that the Confined Space Entry Supervisor has been trained by successfully completing the hands-on validation checklist.							
6.0	REFERENCES							
	29 CFR 1910.146, Permit-re	equired Confined Spaces						
	ACGIH - Threshold Limit Values for Chemical Substances and Physical Agents ASME B16.48-2010, Line Blanks							
	ANSI/ASSE Z117.1-2009, Sa	fety Requirements for Co	nfined Spaces					
	API Publication 2015, Safe		roleum Storage Tanks					
	NIOSH - Pocket Guide to Ch		nd Containers for Entry Cl	eaning or Renair				
	NFPA 326: Standard for the Safeguarding of Tanks and Containers for Entry, Cleaning, or Repair							



Business Unit/Area: N/A Protocol No.: COR-03-S6-PR

Page 17

Revision/Approval Date: R3-5/6/2020

# **Confined Space Protocol**

## **Appendix A - Confined Space Examples**

The list below has examples of confined spaces that may be encountered while working on Devon field locations. Each confined space must be evaluated on a case by case basis depending on the hazards present and configuration.

Types of Confined Spaces					
Mud pits	Bins				
Cellars Compressor coolers					
Frac tanks Compressor crank case					
Flow pits	ts Cooling towers				
Process vessels	Valve boxes (i.e., frost boxes, vaults, utilidor)				
Storage tanks Canopy boxes					
Fan shrouds	Production equipment (e.g. heater treater, saltwater				
tank, separator, etc.)					



Business Unit/Area: N/A Protocol No.: COR-03-S6-PR

Page 18

Revision/Approval Date: R3-5/6/2020

Appendix B - Confined Space Entry Sign





Business Unit/Area: N/A Protocol No.: COR-03-S6-PR

Page 19

Revision/Approval Date: R3-5/6/2020

## **Confined Space Protocol**

### Appendix C - Emergency Rescue Teams

Provide the outside rescue team or service selected with access to the confined space from which rescue may be necessary, so that the rescue service can develop appropriate rescue plans, and practice rescue operations.

Rescue teams must meet the following criteria:

- Must be available for rescue operations at all times.
- Must be able to meet the following requirements:
  - Provide the appropriate PPE needed to conduct confined space rescues safely and are trained so they are proficient in the use of PPE.
  - Practice making confined space rescues at least once every 12 months.
  - Provide trained employees to perform assigned rescue duties.
  - Provide at least one member of the rescue team that holds a current certification in first aid and cardiopulmonary resuscitation.
- Must be willing to perform rescue on the employer's workplace sites.
- Must be able to communicate effectively and immediately when a rescue is needed.
- Must provide sufficient means for rescue into spaces that pose significant atmospheric hazards.
- Must have the equipment and knowledge to perform elevated rescue.
- Must have the necessary skills to perform medical evaluations, patient packaging, and emergency response.
- Must have the necessary equipment to perform rescue.

### Follow guidelines for retrieval systems

- Each authorized entrant will use a full body harness with a retrieval line attached to it.
- Attach the other end of the retrieval line to a mechanical device designed for personal retrieval, or fixed point outside the confined space so that rescue can begin as soon as the rescuer becomes aware that rescue is necessary.
- A mechanical device designed for rescue will be available to retrieve personnel from vertical type confined spaces more than five feet deep.

Provide MSDS or written information of the substance to the medical facility treating an exposed entrant.



Business Unit/Area: N/A Protocol No.: COR-03-S6-PR

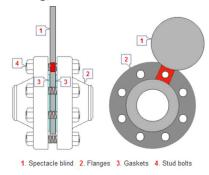
Page 20

Revision/Approval Date: R3-5/6/2020

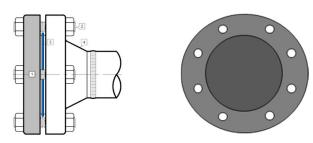
## **Confined Space Protocol**

### Appendix D - Blind Flange Spec Sheet

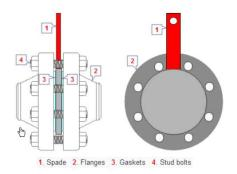
**Spectacle Blind** - a steel plate cut into two discs of a certain thickness. The two discs are attached to each other by a section of steel similar to the nose piece of a pair of glasses. One of the discs is a solid plate, and the other is a ring, whose inside diameter is equal to that of a flange opening.



Blind Flange - a plate for covering or closing the end of a pipe.



Pancake Blind - a blind that is temporary inserted between two flange faces in a line to block the flow. The blind has a handle that is used to insert and remove the blind. This blind is also referred to as a skillet blind, slip blind, spade blind, or a fan tail blind.





Business Unit/Area: N/A Protocol No.: COR-03-S6-PR

Page 21

Revision/Approval Date: R3-5/6/2020

# **Confined Space Protocol**

## Appendix D - Blind Flange Spec Sheet (Continued)

### ASME B16.48 - Dimension of Class 150 Raised Face Blinds

Nominal Pipe Size (in)	Inside Diameter, (in)	Outside Diameter, (in)	Centerline Dimension, (in)	Thickness, (in)	Web width <i>wt</i> , (in)
0.5	0.62	1.75	2.38	0.12	1.50
0.75	0.82	2.12	2.75	0.12	1.50
1	1.05	2.50	3.12	0.12	1.50
1.25	1.66	2.88	3.50	0.25	1.50
1.5	1.90	3.25	3.88	0.25	1.50
2	2.38	4.00	4.75	0.25	2.00
2.5	2.88	4.75	5.50	0.25	2.00
3	3.50	5.25	6.00	0.25	2.50
3.5	4.00	6.25	7.00	0.38	2.50
4	4.50	6.75	7.50	0.38	2.50
5	5.56	7.62	8.50	0.38	3.00
6	6.62	8.62	9.50	0.50	3.00
8	8.62	10.88	11.75	0.50	3.00
10	10.75	13.25	14.25	0.62	4.00
12	12.75	16.00	17.00	0.75	4.00
14	14.00	17.62	18.75	0.75	4.25
16	16.00	20.12	21.25	0.88	4.25
18	18.00	21.50	22.75	1.00	4.50
20	20.00	23.75	25.00	1.12	4.75
24	24.00	28.12	29.50	1.25	5.50

#### NOTES:

<sup>(1)</sup> Hole size (where required due to bolt spacing) shall be the same as the flange bolt hole and located such that it will not interfere with bolting between two flanges.

<sup>(2)</sup> Oval or octagonal ring shapes may be provided; only the oval ring is illustrated for simplicity. Ring dimensions shall be in accordance with ASME B16.20, except Th p T + t, where T is the ring height specified in ASME B16.20.

<sup>(3)</sup> The thickness of the web (or tie bar) dimension, Wt, shall be as determined by paragraph. 4.1.36 in ASME B16.20



Business Unit/Area: N/A Protocol No.: COR-03-S6-PR

Page 22

Revision/Approval Date: R3-5/6/2020

# **Confined Space Protocol**

## Appendix D - Blind Flange Spec Sheet (Continued)

### ASME B16.48 Dimension of Class 300 Raised Face Blinds

Nominal Pipe Size (in)	Inside Diameter, (in)	Outside Diameter, (in)	Centerline Dimension, (in)	Thickness, (in)	Web width wt, (in)
0.5	0.62	2.00	2.62	0.25	1.50
0.75	0.82	2.50	3.25	0.25	1.50
1	1.05	2.75	3.50	0.25	1.50
1.25	1.66	3.12	3.88	0.25	1.50
1.5	1.90	3.62	4.50	0.25	1.50
2	2.38	4.25	5.00	0.38	2.00
2.5	2.88	5.00	5.88	0.38	2.00
3	3.50	5.75	6.62	0.38	2.50
3.5	4.00	6.38	7.25	0.50	2.50
4	4.50	7.00	7.88	0.50	2.50
5	5.56	8.38	9.25	0.62	3.00
6	6.62	9.75	10.62	0.62	3.00
8	8.62	12.00	13.00	0.88	3.00
10	10.75	14.12	15.25	1.00	4.00
12	12.75	16.50	17.75	1.12	4.00
14	14.00	19.00	20.25	1.25	4.25
16	16.00	21.12	22.50	1.50	4.25
18	18.00	23.38	24.75	1.62	4.50
20	20.00	25.62	27.00	1.75	4.75
24	24.00	30.38	32.00	2.00	5.50

#### NOTES:

<sup>(1)</sup> Hole size (where required due to bolt spacing) shall be the same as the flange bolt hole and located such that it will not interfere with bolting between two flanges.

<sup>(2)</sup> Oval or octagonal ring shapes may be provided; only the oval ring is illustrated for simplicity. Ring dimensions shall be in accordance with ASME B16.20, except Th p T + t, where T is the ring height specified in ASME B16.20.

<sup>(3)</sup> The thickness of the web (or tie bar) dimension, Wt, shall be as determined by paragraph 4.1.36 in ASME B16.20



Business Unit/Area: N/A Protocol No.: COR-03-S6-PR

Page 23

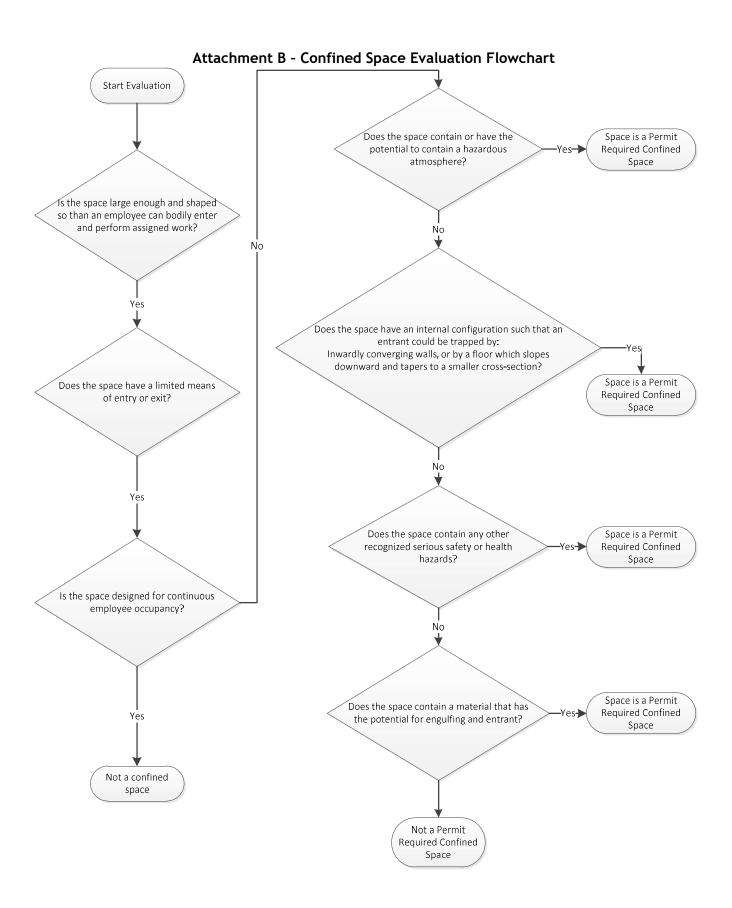
Revision/Approval Date: R3-5/6/2020

# **Confined Space Protocol**

## Attachment A - Approval, Review, and Modification History

Revision Number	Approved/Revised/Reviewed By	Approval/Revision/ Review Date	Description (Initial Approval, Revision or Review along with further details of revision if needed)
00	Richard Luedecke	6/20/12	Initial Approval
01A	Richard Luedecke	12/23/13	Revised section 3.5.8 and the CSE Permit to address the potential confusion that sampling for H <sub>2</sub> S and Benzene is required to be sampled for prior to any Confined Space Entry.
			This change clarifies that these substances do not need to be tested prior to a Confined Space entry unless there is a potential risk.
01B	Richard Luedecke	03/20/14	Revised section 3.6.2 and eliminated the provided examples – (e.g., Hot Work) which gave the impression that every time hot work was being performed, a confined space permit was required to be completed.
02	Richard Luedecke	10/18/16	Updated language in 3.1 to reflect that the list of confined spaces are examples. Transformed the Confined Space Evaluation Form into a flowchart, moved the examples from an attachment to an appendix. Revised reference in step 3.6.2 to the correct step. Removed references to the confined space inventory and confined space evaluation Removed "material" from material safety data sheet in step 3.10.4.
03	Garrett Jackson	05/06/2020	Removed Canadian terms and definitions. Revised the entry permit and entry/exit log record retention times in step 4.1.3 from CY + 3 years to 1 year. Revised the enterprise classification structure codes in step 4.1.3 from EH45 to N/A.





Date: R3\_5/6/2020

## Attachment C - Confined Space Entry Permit



Division:		Field C	Office: Date:					
Equipment Name a	and Location:							
Purpose of Entry:								
FOLUDME		NED SPACE RE		CHECK BOXES		CENCY DEDDAE	DNESS	
EQUIPMENT PREPARATION  Lines Double Blocked and Bled Lockout/Tagout Implemented Lines Disconnected Lines Blinded All Liquids Drained Moving Parts Secured Adjacent Areas Protected from Sparks Hot Work Permit (See 5.5 in Hot Work Protocol) Equipment Grounded  PPE EQUIPMENT  ADD			COMMUNICATION  Job Planning/JHA Complete All Personnel Trained Pre-Task Tailgate Protocols and Work Procedures Reviewed SDS Reviewed / Accessible			EMERGENCY PERPARDNESS  Emergency Plans Reviewed Assembly Points Established Rescue Team On Site Non-Entry Rescue Retrieval System Full Body Harness Emergency Contact Information Fire Phone #: Address:  And/or GPS:  HAZARDS FOR SPACE		
☐ Gloves ☐ Hearing Protection ☐ Personal Monitor (4 Gas/Single) ☐ Respirator ☐ Goggles ☐ Face Shield Additional Protective Clothing ☐			□ Fall Protection □ Fire Extinguisher Size Type No □ Scaffolding □ Wash Facilities □ Water/Liquids Available (Heat Stress) □ Other:			☐ Dust ☐ Poor Visibility ☐ Falls ☐ Other Hazards		
Manufacturer:			J	Serial No.:		Cal Date:		
Signature of Perso	n Performing Atmos				Date & Time:			
_	Acceptable Limits	: am/pm	: am/pm	:_ am/pm	: am/pm	: am/pm	: am/pm	
Oxygen	19.5-23.5%							
LEL	< 10 %							
со	< 25 ppm Sample for any know	n or potentially	prosent toxic r	natorial concents	ations as identif	ind in 3.5.3		
			Present toxic i		ations as identif	lea III 3.3.3	I	
Toxic/Benzene	< PEL/OEL (.5)							
H <sub>2</sub> S	< 10 ppm							
NORM								
CONFINED SPACE ENTRY SUPERVISOR SIGNATURE			Permit Start Permit Valid	l Until:				
CONFINED SPACE ENTRY SUPERVISOR PRINT NAME  ATTENDANT SIGNATURE (S)  ATTENDANT PRINT NAME (S)			This permit will be valid for a maximum of twelve (12) hours, end of current shift, end of job, or whichever event occurs first. Any unscheduled work stoppage and/or emergency condition will nullify this permit.				nullify	
			Permit re-classified to Non-Permit-required Confined Space					
ATTENDANT COMPANY			CONFINED SPACE ENTRY SUPERVISOR SIGNATURE & TIME OF COMPLETION:					





# Attachment D - Confined Space Entry/Exit Log

LOCATION:	EQUIPMEN	Т:			_DATE:		
Name	Company Name	On Duty	Off Duty	On Duty	Off Duty	On Duty	Off Duty
1.							
2.							
3.							
4.							
Name	Company Name	In	Out	In	Out	In	Out
D. L. C. CW ''' D. '''			1	11		<u> </u>	
Debrief of Written Permit operations.)	(List any hazards c	ontronte	or creat	ed in the	space dur	ing entry	